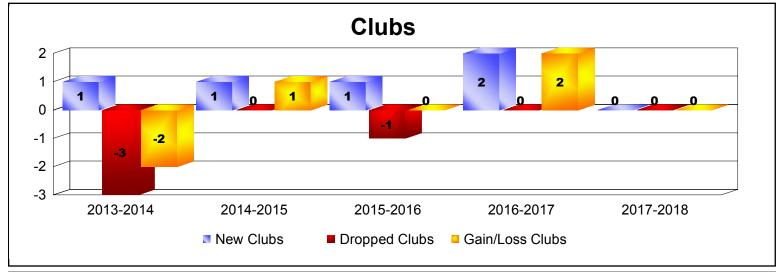
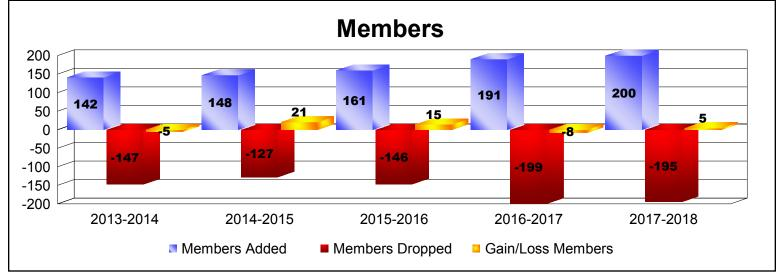
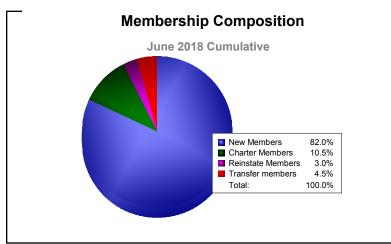
District 12 N

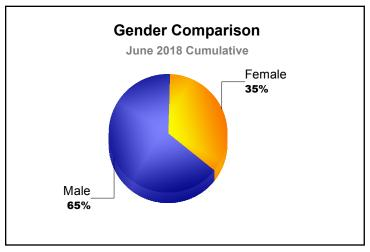
As of June 2018 Cumulative

Year	New Clubs	Dropped Clubs	Gain/ Loss Clubs	New Members	Charter Members	Reinstate Members	Transfer Members	Total Member Added	Total Members Dropped	Gain/ Loss Members
2013-2014	1	-3	-2	103	26	3	10	142	-147	-5
2014-2015	1	0	1	110	32	1	5	148	-127	21
2015-2016	1	-1	0	118	34	1	8	161	-146	15
2016-2017	2	0	2	109	72	7	3	191	-199	-8
2017-2018	0	0	0	164	21	6	9	200	-195	5
Average	1	-1	0	121	37	4	7	168	-163	6









MBR0065 Page 1 of 1 8/27/2018 9:27:01AM